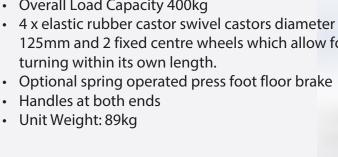
• Stackable trolley with a self leveling top shelf which dramatically reduces back injuries and strain as the load automatically increases in height as items are lifted off and lowers as items are loaded.




- The top shelf is self levelling at 0-250kg.
- · At 200kg the top shelf will be at the lowest position which is 290mm above the bottom shelf allowing for empty crates to be stored underneath
- Internal Platform Size: 1200mm long x 585mm wide
- Overall Height: 1052mm
- Handle Height: 995mm
- · Overall Width: 675mm
- Overall Length: 1525mm
- · Bottom Platform Height: 200mm
- Top Platform Height: 890mm (highest position)
- Top Platform Height: 485mm (lowest position)
- · Overall Load Capacity 400kg
- 125mm and 2 fixed centre wheels which allow for turning within its own length.





Product Code: LT2047CL









Brisbane (07) 3181 5630 ✓ qld@mhaproducts.com.au

Operational Video Here









Clear vision

Trolley is shown to scale loaded with the large RFC crates 578x385x210mm with 15 on the top shelf and 3 on the bottom shelf







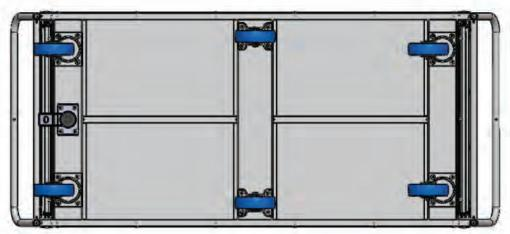
- **Sydney** (02) 8865 1800 ✓ nsw@mhaproducts.com.au
- Melbourne (03) 9115 9100 ✓ vic@mhaproducts.com.au
- Brisbane (07) 3181 5630 ✓ qld@mhaproducts.com.au

Operational Video Here









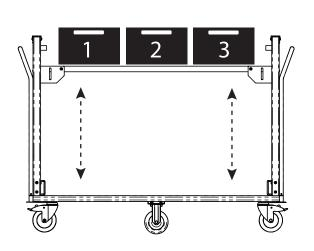
The Liftex self levelling trolley is designed so that the castors are mounted inside the base frame so that they can't be damaged from other trolleys or from fixed objects

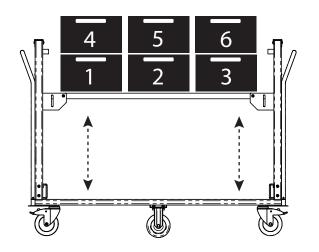


- Sydney (02) 8865 1800
 simple sydney (02) 8865 1800
- Melbourne (03) 9115 9100 ✓ vic@mhaproducts.com.au
- Brisbane (07) 3181 5630 ✓ gld@mhaproducts.com.au

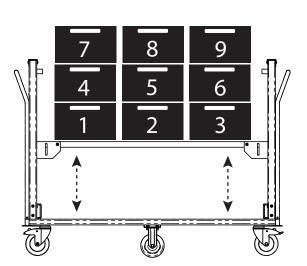


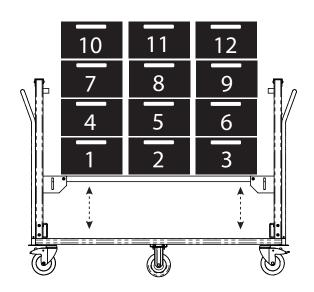






As loading begins the platform will automatically lower and raise as its loaded/unloaded







View Operational Video Here, www.mhaproducts.com.au/LT2047

- Sydney (02) 8865 1800 ✓ nsw@mhaproducts.com.au
- Melbourne (03) 9115 9100 ✓ vic@mhaproducts.com.au
- Brisbane (07) 3181 5630 ✓ gld@mhaproducts.com.au

